التقرير الربعي لأداء الميزانية الربع الأول ١٤٣٨ - ١٤٣٩ هـ Budget Performance Report ۵1 2017

Quarterly Budget Performance Report Q1 of FY 2017 (1438/1439H)









Content

Introduction

- The Government's General Budget For The Fiscal Year 1438/1439H (2017)
- **Executive Summary Of Q1 Budget Performance** For The Fiscal Year 1438/1439H (2017)

Revenues

Expenses

Financing The Budget Deficit

Public Debt







Introduction

This quarterly report is prepared by the Ministry of Finance. It shows revenues and expenditures during the quarter, in addition to the surplus (or deficit), its funding sources and the public debt. Through the publication of this report, the Ministry of Finance seeks to provide more transparency on the performance of the budget in accordance with global financial disclosure standards. In addition, it is important to note that the budget preparation is under the cash basis of accounting. The accounts in this report have been classified according to the Government Finance Statistics Manual (GFSM 2014), which is published by the International Monetary Fund (IMF). Furthermore, a glossary attached at the end of the report defines all of these mentioned terms.









Budget The Government's general budget for the current fiscal year 1438/1439H (2017)

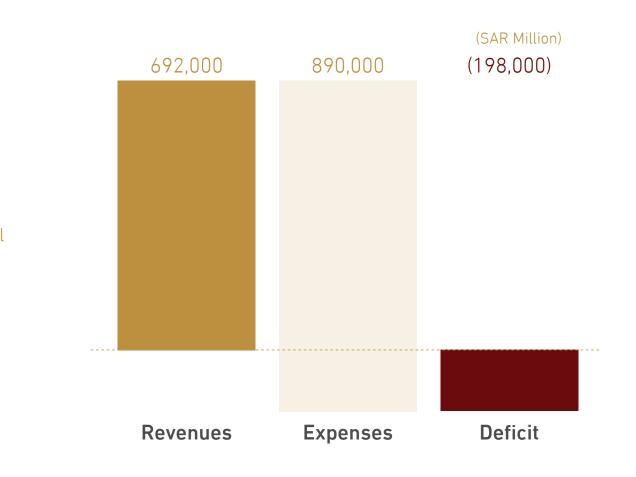
Items		Budget for the fiscal year 1437/1438H (2016) Estimated	Budget for the fiscal year 1437/1438H (2016) Actual	Budget for the fiscal year 1438/1439H (2017)
	Oil Revenues	333,800	333,699	480,000
<u>ش</u>	Non-oil Revenues	180,000	185,749	212,000
ÎÎ	Total Revenues	513,800	519,448	692,000
ÎÎ	Expenses	840,000	830,513	890,000
	Surplus (Deficit)	(326,200)	(311,065)	(198,000)





Budget

The Government's general budget for the current fiscal year 1438/1439H (2017)



The Government's General Budget for the fiscal year 1438/1439H (2017)

5

التقرير الربعي لأداء الميزانية الربع الأول ١٤٣٨ - ١٤٣٩ هـ Budget Performance Report 01 2017

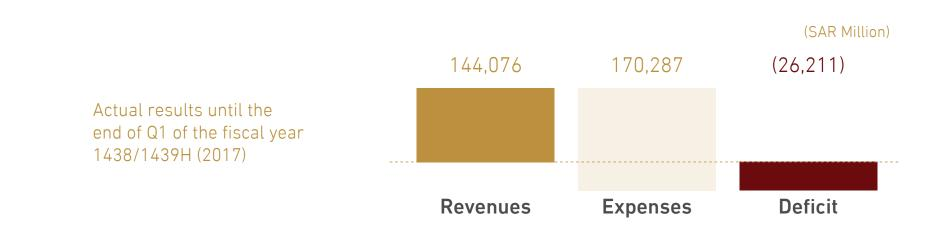






Executive Summary

Government budget performance until the end of Q1 of the fiscal year 1438/1439H (2017)











Actual revenues for the first quarter of the fiscal year 1438/1439H (2017)

	Total	144,076
شh	Total Non-Oil Revenues	32,073
	Other Revenues (Of which: SAMA** and PIF *** Returns)	18,259
	Other Taxes (Of which: ZAKAT)	1,557
	Taxes on Trade and Transactions (Customs)	4,536
	Taxes on goods and Services (Of which: oil product fees and excise tax on harmful products)	5,690
	Taxes on Income, Profit and Capital Gains (Of which: Foreign Corporate Income Tax)	2,031
	Oil Revenues	112,003
	Revenues*	Actual revenues for Q1 2017
		(SAR Million)

* Definitions of these terms are defined at the glossary

** SAMA: Saudi Arabian Monetary Authority


*** PIF: Public Investment Fund

التقرير الربعي لأداء الميزانية الربع الأول ۲۹–۲۹ ۱ه Budget Performance Report Q1 2017



ίĨμ

Actual revenues for the first quarter of the fiscal year 1438/1439H (2017)







Actual revenues for the first quarter of the fiscal year 1438 /1439H (2017) compared to the same period of the previous year

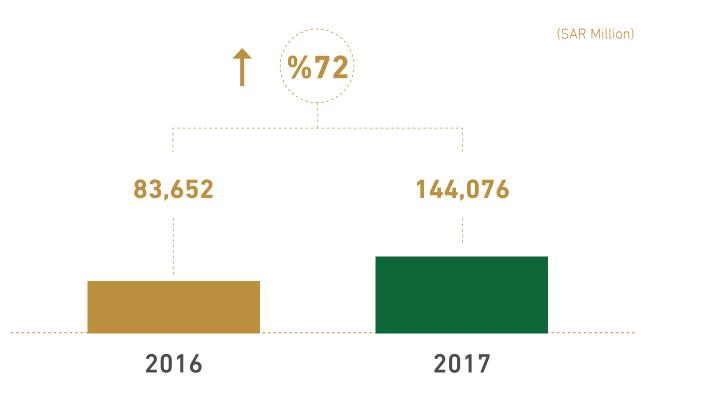
Actual revenues Actual revenues Revenues Change % for Q1 2016 for Q1 2017 51.980 112.003 115 **Oil Revenues** Taxes on Income, Profit and Capital Gains (of which: Foreign Corporate Income Tax) 1,962 2,031 4 Taxes on goods and Services (of which: oil product fees and excise tax on harmful products) 5,286 5,690 8 88° (h Taxes on Trade and Transactions (Customs) 3,564 4,536 27 Other Taxes (Of which: ZAKAT) 1.070 1.557 46 Other Revenues (Of which: SAMA and PIF returns) 19,790 18.259 (8)ΠÌ 31,672 32,073 **Total Non-Oil Revenues** 1 Total 83,652 144,076 72



ili (h



Actual revenues for the first quarter of the fiscal year 1438 /1439H (2017) compared to the same period of the previous year





ÎÎ







Actual expenses for the first quarter of the fiscal year 1438/1439H (2017)

(SAR Million)

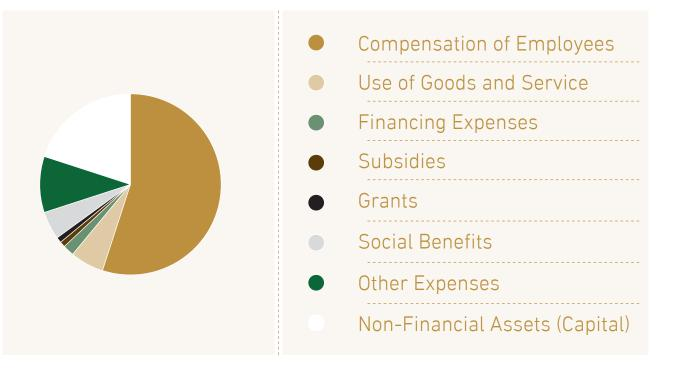
Expenses*	Actual expenses in Q1 of the fiscal year 1438/1439H (2017)
കളം Compensation of Employees	94,085
Use of Goods and Services	16,712
Financing Expenses	1,258
Jee Subsidies	46
Grants	571
ନ୍ଧି⇔ ଅଙ୍କ Social Benefits	6,607
🖧 Other Expenses	21,922
Non-Financial Assets (Capital)	29,086
Total	170,287

* Definitions of these terms are defined in the glossary





Actual expenses for the first quarter of the fiscal year 1438/1439H (2017)



* Definitions of these terms are defined in the glossary



ílí-



Actual expenses for the first quarter of the fiscal year 1438/1439 (2017) compared to the same period of the previous year

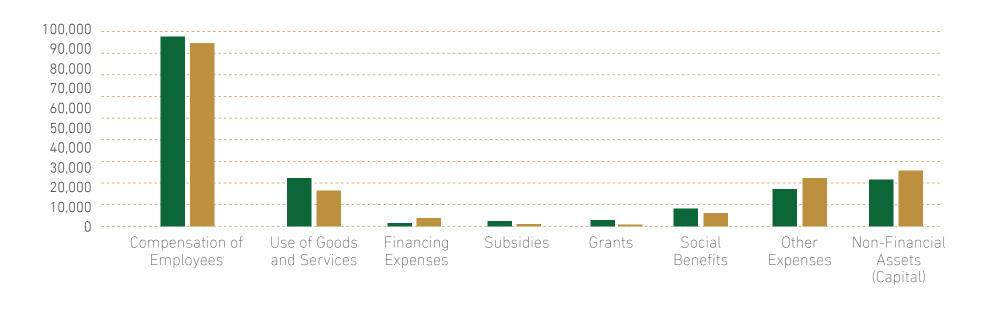
	Expenses	Actual expenses in first quarter (2016)	Actual expenses in first quarter (2017)	Change %
MAM M	Compensation of Employees	99,228	94,085	(5)
Ĩ	Use of Goods and Services	21,351	16,712	(22)
	Financing Expenses	63	1,258	> 100
	Subsidies	579	46	(92)
	Grants	1,304	571	(56)
24 \$2	Social Benefits	7,798	6,607	(15)
Ď	Other Expenses	20,517	21,922	7
Ū-Ģ-	Non-Financial Assets (Capital)	23,815	29,086	22
	Total	174,655	170,287	(3)



<u>ilih</u>



Actual expenses for the first quarter of the fiscal year 1438/1439 (2017) compared to the same period of the previous year



Actual expenses in first quarter (2016)





íliþ



Approved budget per sector and actual expenses during Q1 of the fiscal year 1438/1439H (2017)


Total	890,000	100	170,287	19
🗐 General Items	107,627	12	14,218	13
Infrastructure and Transportation	52,164	6	5,606	11
💮 Economic Resources	47,261	5	6,813	14
🔊 Health and Social Development	120,420	14	17,737	15
Education	200,329	23	47,358	24
Municipal Services	47,942	5	13,578	28
Security and Regional Administration	96,687	11	18,958	20
Military	190,854	21	39,329	21
🖺 Public Administration	26,716	3	6,689	25
Sector	Approved Budget	% of Total Budget	Expenses	% of Expense of Total Budge
				(SAR MIU



î lib



Actual expenses per sector during Q1 of the fiscal year 1438/1439H (2017)





ilib







Deficit Financing

Actual deficit in the first quarter of the fiscal year 1438/1439H (2017)

Items	Deficit during the first quarter of the fiscal year 1438/1439H (2017)
Deficit During Q1 2017	(26,211)
Deficit Financing	26,211
From Current Account	26,211
From Reserves Account	_
From Internal Loans	-
From External Loans	_
Total Financing	26,211







Public Debt

Public debt during the first quarter of the fiscal year 1438/1439 (2017)

Debt	ltems	Domestic Debt	External Debt	
	Beginning of Period Balance	316,580		
		213,455	103,125	
	Issuances or Borrowing	0	0	
	Repayment of Principle Debt	(214)	0	
	Amortization of Government Bonds	(8,500)	0	
		204,741	103,125	
	End of Period Balance	307,866		





Appendix on the definition of revenues and expenses as outlined in IMF's GFS 2014 Manual*

ltem	Definition		
Taxes on income, profits, and capital gains	It consist of taxes assessed on the actual or presumed incomes of institutional units		
Taxes on goods and services	Commodity or activities taxes and selective taxes (oil products, tobacco)		
Taxes on trade and transactions (Customs)	Taxes that are payable when goods cross the national or customs frontiers of the economic territory, or when transactions in services exchange between residents and non-residents		
Other taxes	Other taxes paid by businesses only (Corporate Zakat) and unclassified taxes		
	Revenues from other public government units (including Saudi Arabian Monetary Agency and Public Investment Fund) and sales		
Other revenues	performed by other entities (income from advertising and fees from port services), administrative fees, fines, penalties and confiscations		
	Social benefits payable in cash to employees in addition to wages/salaries, which includes social insurance contributions, which		
Compensation of Employees	is paid by a government unit on behalf of its employees – excluding any compensation for employees related to the formation of		
Use of Goods and Services	capital for personal accounts Total value of goods and services purchased by the general government sector for use in the production process or purchasing for resale, minus the net change in inventories of those goods and services		
Financing Expenses	The amount that the government must pay to the creditor against the principal of the outstanding debt such as treasury bonds, government instruments, loans and accounts receivable		
Subsidies	Current transfers paid by government units to projects either in return of their activities or on the basis of quantities or values of the goods or services being sold, produced or imported. This includes transfers to public companies and so on.		
Grants	Non-mandatory transfers in cash or goods paid to other units of the general government or from international organizations		
Social Benefits	Ongoing transfers to families to meet the needs arising from events such as sickness, unemployment, retirement, housing or family conditions. They could be in cash or goods		
Other expenses	All expenses not classified elsewhere (expenditure on property other than interest - taxes - fines - government-imposed sanctions - current transfers to non-profit institutions - capital transfers other than capital grants - non-life insurance premiums and claims)		
Non-Financial Assets (Capital)	All economic assets other than financial assets, which implicitly do not represent claims on other units. Most non-financial assets provide benefits either through their use in the production of goods and services or in the form of property income.		

* These definitions are based on the Government Finance Statistics Manual (GFSM 2014) by the IMF, and do not necessarily reflect the definitions used at the Ministry of Finance of Saudi Arabia.











